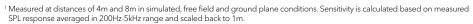
Christie Vive Audio LA Series

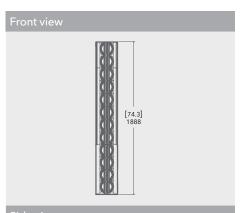
LA5 line array loudspeaker

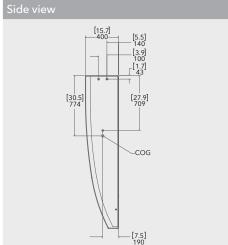


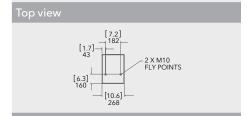
Technical Specifications	Christie LA5
System type	Coaxial articulated ribbon driver line array, 2-way, bi-amplified design, in a single sealed enclosure
Driver components	12 x 6" ribbon drivers with Neodymium magnets 12 x 6.5" paper/Kevlar composite mid-bass drivers with Neodymium magnets
Crossover	Electronic, linear phase, symmetric 2-wayMF: Bessel high pass @ 111Hz, 24dB/octaveHF: Linkwitz-Riley @ 1.5kHz, 24dB/octave
Frequency response ¹	• 60Hz-20kHz @ -6dB
Maximum SPL ²	MF: 135.5dB (AES) • 147.5dB peak • HF: 129dB (AES) • 141dB peak 135dB (AES) • 146dB peak ³
System coverage ³	• 120° horizontal dispersion • 50° vertical dispersion
Sensitivity ¹ , 1W/1m	• MF: 103.5dB (200Hz-3kHz) • HF:102dB (200Hz-3kHz)
Power handling ²	MF: 1500W (AES), 2000W (IEC) long term, 3000W (IEC) short term HF: 500W (AES), 1500W (IEC) short term
Recommended amplifier power	• MF and HF: 1500-2150W (FTC) @ 4 ohms
Rated impedance	• MF: 4 ohms • HF: 3 ohms (linear impedance through entire audio band)
Input connectors	Screw terminal barrier strip
Enclosure	• Closed box alignment • 18mm marine plywood • Heavily damped and braced
Mounting options	On 2 x subwoofers using BKT-LA5 Tilt bracket Flown under 2 x subwoofers using BKL-LA5 "L" bracket Wall mounted using 4 x M8 points Includes a total of 7 x M10 fly points for total versatility
Accessories (optional)	2 x Christie S215 subwoofer (145-103105-01) BKT-LA5 Tilt bracket (145-136101-01) for mounting on 2 x Christie S215 BKL-LA5 "L" bracket (145-137102-01) for flying under 2 x Christie S215 Allen Products MultiMount MM-120 (111-693200-01) 3 x Allen Products RK-1C Rigging Kit 1 x Cable (111-686202-01) for flying individually or flying as an assembly consisting of LA5 + BKL-LA5 + S215
Dimensions	• (LxWxH) 15.7 x 10.6 x 74.3" (400 x 268 x 1888mm)
Net weight	• 117lbs (53kg)
Warranty	Limited 5-year warranty

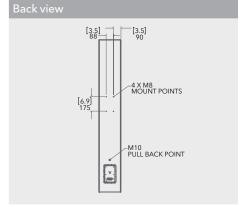


² AES refers to AES2-2012 standard. IEC refers to IEC 60268-5 standard. Max SPL calculated based on sensitivity and power handling. IEC short-term power tested using IEC pink noise with 9dB crest factor. The crest factor was specifically increased to reflect real-life parameters of digital cinema sound tracks. Maximum peak SPL calculated using peak voltage during IEC short-term power test.









Christie Digital Systems USA, Inc. Cypress ph: 714 236 8610 Christie Digital Systems Canada Inc.

Kitchener ph: 519 744 8005

Australia ph: +61 (0) 7 3624 4888 ph: +55 (11) 2548 4753 China (Beijing) ph: +86 10 6561 0240

China (Shanghai) ph: +86 21 6278 7708 ph: +33 (0) 1 41 21 44 04 Germany ph: +49 2161 664540 India ph: +91 (080) 6708 9999

Japan (Tokyo) ph: 81 3 3599 7481 Korea (Seoul) ph: +82 2 702 1601 ph: +52 55-4744-1790 Republic of South Africa ph: +27 11 251 0000 Russian Federation and Eastern Europe

ph: +36 (0) 1 47 48 100 Singapore ph: +65 6877 8737 Spain ph: +34 91 633 9990

United Arab Emirates ph: +971 4 3206688

United Kinadom ph: +44 (0) 118 977 8000 United States (Arizona) ph: 602 943 5700

United States (New York) ph: 646 779 2014

Independent sales consultant offices

Italy ph: +39 (0) 2 9902 1161









 $^{^3}$ Averaged in 500Hz-16kHz range, at -6dB. Screen scattering effect will result in slight increase of coverage at HF.

⁴ 3 cables required when flown. See User Manual for details.